

Protecting nature. Preserving life.

Restoring and protecting marine coastal habitat in New York and Connecticut



Holly Drinkuth Director of Outreach and Watershed Projects, CT TNC



Chris Clapp Marine Scientist, NYS TNC



Stuart Lowrie Water Priority Co-Lead, NYS TNC



Mary Anne Taylor CDM Smith VP

# The Critical Path to Coastal Restoration on Long Island,






Protecting nature. Preserving life.

#### Stuart Lowrie





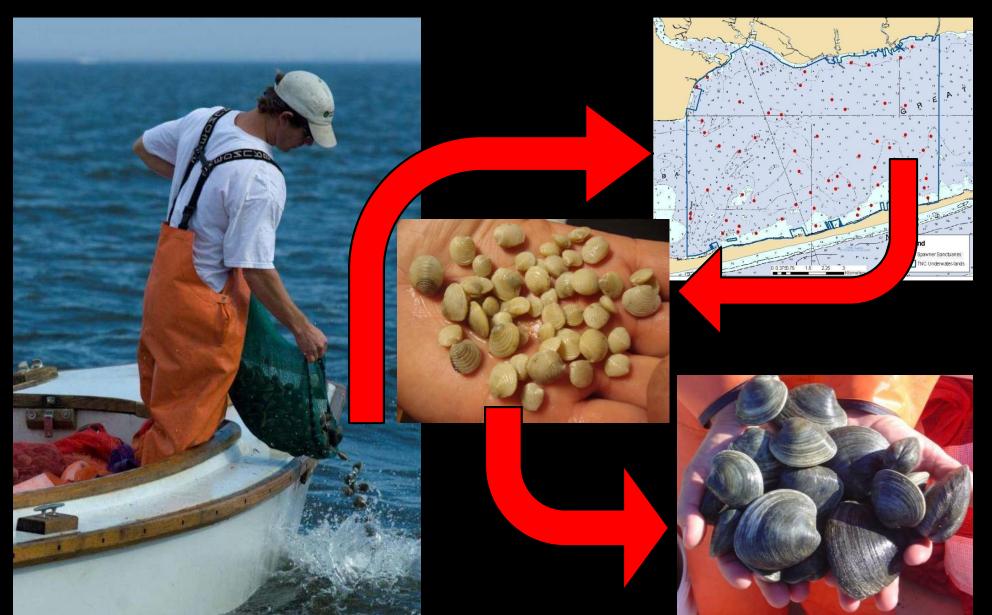








#### Shellfish restoration





Algae bloom setbacks





### Harmful algae blooms on rise







Uninspiring results



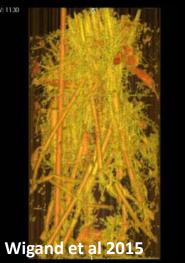


#### Some marshes failing





#### Impacted roots

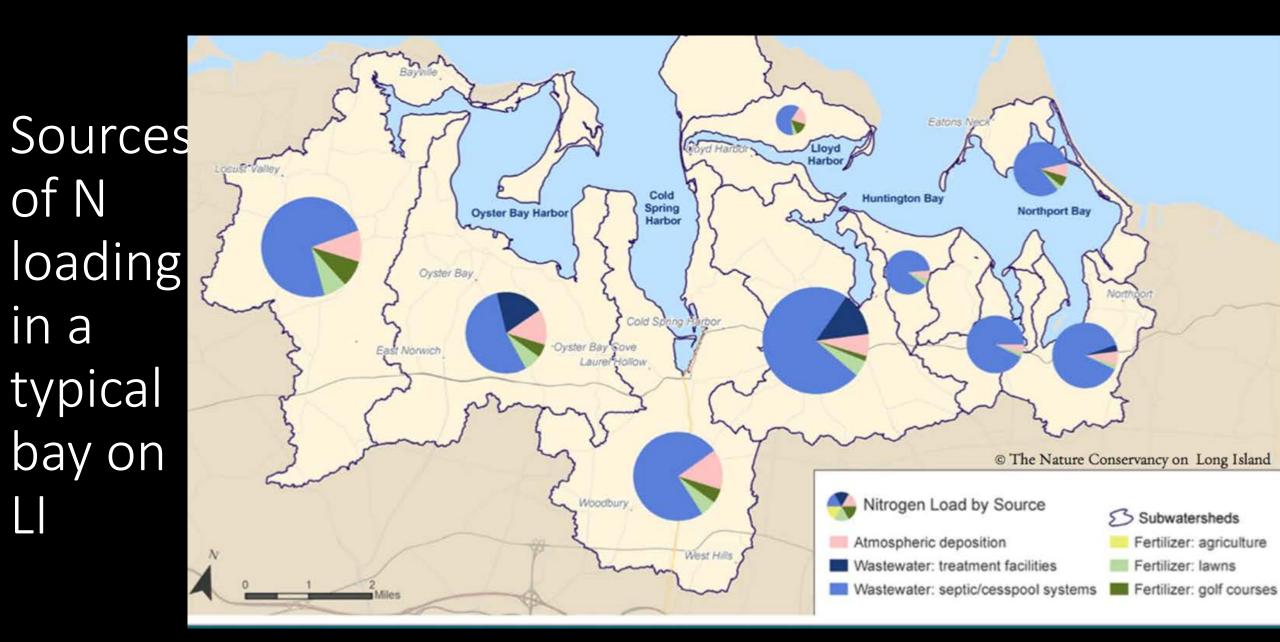






#### Something in the water?





#### The Nature Conservancy Largest source of nitrogen pollution: septic/cesspools



75%

Huntington / Oyster Bay

69% Great South Bay

61% Moriches / Shinnecock Bay

**43%** Peconic Estuary



Protecting nature. Preserving life.

# From Science





### **Our Communications Purposes**

 Increase target audience awareness that there is a problem

• Get target audiences to "take action" to protect and restore water quality on Long Island



#### FOCUS GROUPS LED OUR SCOCIAL SCIENCE RESEARCH

Protecting nature. Preserving life.

#### Focus Group: Definition

A focus group is a carefully planned discussion designed to obtain perceptions on a defined topic in a permissive, non-threatening atmosphere.



#### What Long Island Residents Think of When They Hear "Water"



The image that most <u>appealed</u> to focus group participants – by a wide margin – focused on a child and drinking water.



The images that most <u>concerned</u> focus group participants generally included dead fish or obviously polluted water.





#### FLAWED KNOWLEDGE HAD LITTLE IMPACT ON PERSUASION







# Long Island Voter Attitudes on Water Quality

Key Findings from a Voter Survey

220-3992



Fairbank, Maslin, Maullin, Metz & Associates - FM3 Public Opinion Research & Strategy

SANTA MONICA • OAKLAND • MADISON • MEXICO CITY





PUBLIC OPINION STRATEGIES



Protecting nature. Preserving life.



# "Houston, we've had a problem."

"...Nitrogen pollution from sewage has increased dramatically, with increases of up to 200% in nitrogen pollution in local groundwater supplies over the last 20 years. Too much nitrogen can lead to a huge growth of algae in bodies of water, which chokes off sea life."



# We can't wait– we must act now

## Quality of Life

Messages

## Public health threats

#### Recreation

Comparative Value



Nitrogen pollution, increasing pesticides and toxic chemicals in Long Island's water pose serious risks to human health.

> Toxic algae in our waters can kill fish and our pets, and is deadly to humans.

Beach closures, fish kill-off from pollution and unsafe conditions keep us from enjoying the best of our local seafood, beaches and bays.

Long Island's water infrastructure is old and deteriorating. We need to upgrade and modernize our wastewater systems to reduce pollution and contamination in our drinking water supply. Cleaning up our water will protect the Long Island way of life for our children and grandchildren.

Local waters that are clean and healthy support tourism, boating, fishing and plentiful seafood.

Long Island's waters create jobs and generate hundreds of millions of dollars every year for our regional economy. Nitrogen pollution Setting a pollution reduction standard and

Setting a pollution reduction standard and regularly monitoring water quality will ensure that reductions in nitrogen pollution have been achieved.

The longer we wait to fix our water quality problems, the worse it will get, the longer it will take and the more expensive it will be.

from sewage threatens

Long Island's health,

economy and quality of life,

and we have to fix it now.

Nothing is more important than having clean water to drink.

Nitrogen pollution from sewage has increased more than 200% in local groundwater supplies over the last 20 years.

A modest water bill fee, where the biggest users pay the most, will help our communities meet safe water quality standards.

TRANSITIONS

Nothing is more important than having clean water to drink. Tap water is a great value. We should do what it takes to keep it clean. We all have good reason to make sure our water supply is clean and healthy.

#### Then You Beat the Drum...



#### Become an Advocate



Tell elected officials you care about clean water.

In the News



Relevant news on water quality. **Read More** »

Tell a Friend



Help spread the word about why water quality matters.

Tell a Friend »



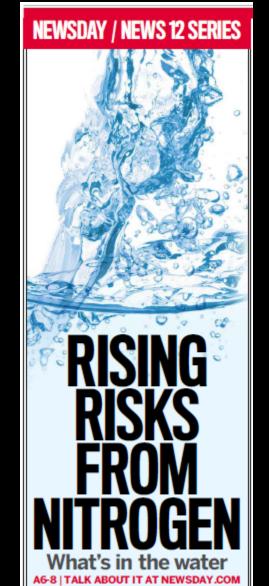
**Take Action** »



## MEASURING PROGRESS TO SUCCESS

# "It is notoriously difficult to measure the success of advocacy."

## TRACTION WITH LOCAL MEDIA



newsday.com \$1.25 LIEDITION Wednesday Sept. 25, 2018



**TOP STORIES** 

# Growing threat to Ll's waters NITROCE

Septic systems, aging sewer plants and storm runoff fuel rising levels

#### TRACKING the pollution





Sewage and toxic household chemicals in septic systems can leach nitrogen polution into the groundwater. In Suffolk 70 percent of homes and businesses are on septic systems; in Nassau, just 30 percent are.

Leaks and spills from aging municipal sewage systems can also contribute to nitrogen loading. Superstorm Sandy orippled the Bay Park and Long Beach plants, sending thousands of galons of raw or partly treated sewage into channels and bays.



Runoff carrying pesticides, fertilizers and livestock waste adds nitrogen and other polutants to ground and surface water. New York State has restricted when and where highly polluting fertilizers can be applied.



### Linking Water Quality to Coastal Resiliency





### **ELECTED OFFICALS RESPOND**

"There is no greater challenge that we face than the water quality crisis that we must now begin to confront. Nitrogen poisoning of our surface waters and ground waters is the greatest crisis that this county has faced in generations."





Suffolk County Executive, Steve Bellone 2014 State of the County Address

#### 2014 Ballot Measure on Water Quality



#### **PROTECTING LAND FOR FUTURE GENERATIONS**

Open spaces protect our clean drinking water and are where families can relax and enjoy the outdoors. **Proposal 5** will provide funds to preserve hundreds of acres of open space for our children and grandchildren and will help keep our taxes lower in the long run.

#### MAKING WATER SAFE FOR FAMILIES

Long Island's water is in jeopardy. Nitrogen pollution in our water increased 200% in the last 20 years. **Proposal 5** will fund projects that improve water quality and fix broken infrastructure to make our water cleaner and our community healthier.

#### ON NOV. 4, VOTE YES ON PROPOSAL 5 ON THE BACK OF YOUR BALLOT













LEGISLATIVE RESPONSE TO ADVOCACY AND VOTER ENGAGEMENT

# \$5 million appropriated by NY State for a Long Island nitrogen management and mitigation plan in 2013

In its 2017 \$2.5 billion dollar water quality bond act, NYS establishes a \$75 million fund for upgrading septic systems to low-pollution technology – in 2018, Suffolk County get \$10 million

#### 2016 Ballot Measure on Water Quality

PRESORT STD US POSTAGE PAID YNOLDS DEWALT

NITROGEN POLLUTION FROM SEWAGE Causes brown tides, fish kills, and threatens our health

NOV 8, VOTE YES ON PROPOSAL1 THE COMMUNITY PRESERVATION FUND

# This November, your vote is an investment in our future

#### Our water quality is at stake

Nitrogen pollution from sewage causes brown tides and blue-green algae blooms. Last summer, it caused a massive fish kill in Peconic Bay. It threatens our health and our way of life. Vote YES on Proposal 1 to help prevent water pollution and ensure our water is clean and safe.

#### Preserving a legacy for our children

Our bays, harbors, and ponds make the fishing, boating, and seafood on the East End one of a kind. Proposal 1 will protect and preserve our natural areas, wildlife, bays, and beaches for our children and grandchildren to enjoy.



**#VoteYesCPF** 

www.LonglslandCleanWaterPartnership.org/CPF

hoto credit A Grazian

#### **CRITICAL PATH TO ECOSYSTEM RECOVERY**

# Coupled to our advocacy:

A critical path to ecosystem recovery

### 1. Assess the nitrogen problem

- Calculate nitrogen loads
  & sources
- Map extent of ecosystem degradation
- \* Set ecosystem restoration endpoints

#### 2. Build nitrogen reduction plan

\* Create stakeholder engagement plan



- \* Set nitrogen reduction targets
- Design technological & behavioral change alternatives
- Identify funding sources, policy gaps

#### 3. Take action to reduce nitrogen

- \* Create mandates
- \* Finance solutions
- \* Policy and code changes
- \* Infrastructure upgrades
- \* Behavioral changes
- \* Fertilizer management

## 5. Adjust actions to treduce nitrogen

- \* Review progress against outcomes
- Revise plan, strategies, goals as necessary



\* Communicate progress to date

**Ecosystem** 

Recovery